# Lecture 16 The Real Business Cycle Model

Part 3: Competitive Equilibrium

Hui-Jun Chen

The Ohio State University

July 14, 2022

#### Overview

- Recall that in Lecture 13, there is no production in dynamic model.
- The following 5 lectures is for **Real Business Cycle** (RBC) model:
  - Lecture 14: consumer
  - Lecture 15: firm
  - Lecture 16: competitive equilibrium
  - Lecture 17: formal example
  - Lecture 18: application to bring RBC to data

#### Review: Consumer's Problem

Taken  $\{w,w',r,T,T',\pi,\pi'\}$  as given, a representative consumer chooses  $\{C',N_S,N_S'\}$  to solve

$$\max_{C',N_S,N_S'} u \left( w N_S + \pi - T + \frac{w' N_S' + \pi' - T' - C'}{1+r} \right), \qquad (1)$$
$$-v(N_S) + u(C') - v(N_S')$$

which we can back out C, S, l, l'.

#### Review: Firm's Problem

Taken  $\{w,w',r\}$  as given, a representative firm chooses  $\{N_D,N_D',K'\}$  to solve

$$\max_{N_{D}, N'_{D}, K'} zF(K, N_{D}) - wN_{D} - [K' - (1 - \delta)K] + \frac{z'F(K', N'_{D}) - w'N'_{D} + (1 - \delta)K'}{1 + r},$$
(2)

which we can back out  $Y, Y', \pi, \pi', I$ 

#### Government Budget Constraint

Government behaves exactly the same in two-period model:

- current budget constraint: G = T + B
- future budget constraint: G' + (1+r)B = T'
- lifetime budget constraint:  $G + \frac{G'}{1+r} = T + \frac{T'}{1+r}$

Taken  $\{r\}$  as given, government satisfy lifetime budget constraint by choosing  $\{T,T',B\}$ .

#### Market Clear

There are three markets to clear:

- 1 labor markets clear at each date determines wage:
  - ullet find w such that  $N_S=N_D$
  - $\bullet \ \ {\rm find} \ w' \ {\rm such \ that} \ N_S' = N_D'$
- 2 goods markets clear at each date determines consumption and investment:
  - date 0 (today): Y = C + I + G
  - date 1 (tomorrow): Y' = C' + I' + G'
- 3 bonds market clears at date 0 determines real interest rate:
  - find r such that S = B

# Competitive Equilibrium: RBC Model

Given exogenous quantities  $\{G,G',z,z',K\}$ , a **competitive equilibrium** is a set of

- ① consumer choices  $\{C, C', N_S, N_S', l, l', S\}$ ,
- **2** firm choices  $\{Y, Y', \pi, \pi', N_D, N'_D, I, K'\}$ ,
- $\label{eq:continuous}$  government choices  $\{T,T',B\}$ , and
- 4 prices  $\{w, w', r\}$

such that

- consumer solves problems in (1),
- 2) firm solves problems in (2),
- government balances its budget, and
- 4 all three markets clear.

### Plan to analyze the Model

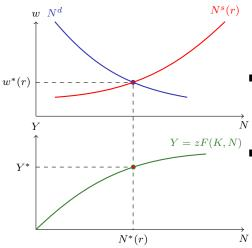
In the following slides, we are going to use graphical analysis on two markets in current period:

- current labor market: interaction of firm and consumer today
  - similar to static model: labor supply and labor demand curves
  - what's new: both curves reflect the dynamic tradeoff through interest rate
- current goods market: interaction of firm, consumer and government today
  - new: construct and analyze output supply and output demand curves

Hui-Jun Chen (OSU) Lecture 16 July 14, 2022 8 / 19

#### The Current Labor Market

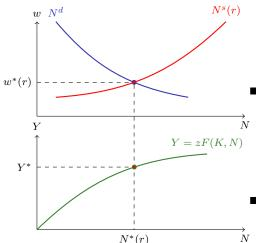
Figure 11.14 Determination of Equilibrium in the Labor Market Given the Real Interest Rate  $\it r$ 



- consumer optimality: ceteris paribus,  $N^s \uparrow$  in w
  - N1:  $\frac{dN^S}{dw} > 0$ , substitution dominates income effect
- **I** firm optimality:  $N^d \downarrow$  in w
  - MPN = w, : diminishing MPN
- account for multiple markets: intersect at  $N^{st}(r)$ 
  - note: top figure is given  $r,\pi$
  - $\bullet \ \ \text{labor mkt clearing} \ w \ \text{is} \ w^*(r) \\$

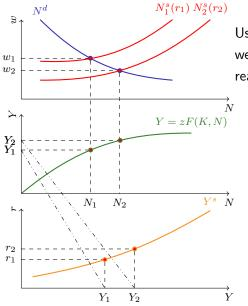
# The Current Labor Market (Cont.)

Figure 11.14 Determination of Equilibrium in the Labor Market Given the Real Interest Rate r



- $\blacksquare$  r increases?
  - **N2** (consumer):  $N^s(r) \uparrow$  in  $r \Rightarrow w \downarrow$ ,  $N^*(r) \uparrow$
  - firm: :: MPN = w, same
  - consumer wealth increases?
    - N3 (consumer):  $N^s(r) \downarrow \Rightarrow w \uparrow, N^*(r) \downarrow$
    - firm: nothing
  - Bottom chart:  $N^*(r) \to Y^*(r)$ , output supply!

### The Output Supply Curve



Using our insight from labor market, we can repeat out analysis for any real interest rate r

- Top: each r implies a different "labor market equilibrium", i.e., w & N
- Middle: each N(r) yields production  $Y^S(r)$

Hui-Jun Chen (OSU)

Lecture 16

July 14, 2022

# Shifts in the Output Supply Curve

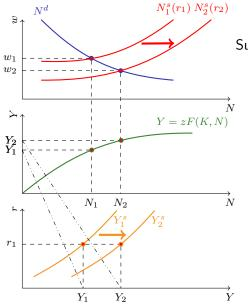
How do changes in exogenous variables shift  $Y^S(r)$ ? Consider 2 cases:

- shift in lifetime wealth (for example, by gov't spending or taxation)
- change in total factor productivity (TFP) or capital stock
  - recall static model: with K fixed, these have the same effect

In each case, we can start our analysis with the current labor market.

Lecture 16 July 14, 2022 12 / 19

# Wealth and Output Supply



Suppose  $G \uparrow$  or  $G' \uparrow$ .

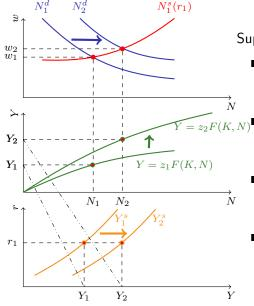
- gov. budget:  $T \uparrow$  or  $T' \uparrow$
- lacktriangledown consumer budget:  $we\downarrow$
- N3:  $dN^S/d(we) < 0$ ,  $N^S(r) \uparrow$  (shift to the right, top panel)
- Middle:  $N \uparrow \Rightarrow Y^S \uparrow$
- bottom: combine, get rightward shift in output supply

Hui-Jun Chen (OSU)

Lecture 16

July 14, 2022

# TFP / Capital and Output Supply



Suppose TFP  $z \uparrow$ .

#### ■ firm optimality:

$$MPN = zD_N F(\cdot) \uparrow \Rightarrow N^d \uparrow$$

 $\overbrace{=z_2F(K,N)}^{\bullet} \quad \text{Top: } N^d \text{ shifts out } \Rightarrow \\
w^* \uparrow, N^* \uparrow$ 

- Middle: production fcn shifts up,  $\because z \uparrow$
- Bottom: combine, outward shift in output supply

# Summary: Current Labor Market

We have constructed most of the model!

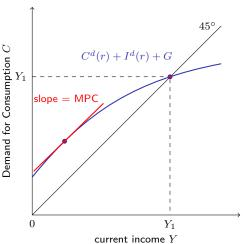
- labor market clearing, conditional on the interest rate
- trace through production function to get output supply curve

Now we need to determine the equilibrium interest rate,  $r^*$ .

- pair the output supply curve with the output demand curve
- who demands goods today, and how much?
  - consumer: consumption  $C^d(r,Y)$
  - firm: investment  $I^d(r)$
  - government: expenditures G
  - use GDP accounting to get aggregate demand for goods

#### Current Goods Demand

Figure 11.18 The Demand for Current Goods

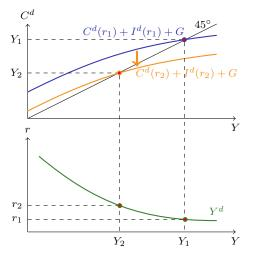


$$D(r,Y) = C^{d}(r,Y) + I^{d}(r) + G$$

- plot D(r, Y) on y-axis, Y on x-axis
- $C^d$  depends on wealth:  $we = wN + \pi T + \frac{w'N' + \pi' T'}{1 + r}$ , which depends on income.
- $\blacksquare$  Not true for I and G
  - MPC < 1: flatter than  $45^{\circ}$  line
  - MPC diminishing: concave
  - combine: cross  $45^{\circ}$  line at  $Y^d(r)$

16 / 19

#### Constructing Output Demand

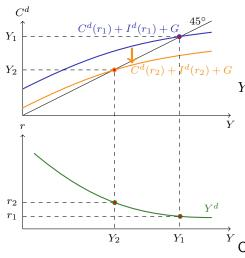


How different r affect output demand?

- **C2** (consumer):  $C^d(r) \downarrow$  if  $r \uparrow$  (substitution effect dominates)
- **firm**: optimal investment schedule  $(r = MPK' \delta)$ ,  $r \uparrow \Rightarrow MPK' \uparrow \Rightarrow I^d \downarrow$
- lacksquare gov: no change,  $\because G$  exogenous
- Combine:
  - $\textbf{1} \ \, \text{intersection with} \ \, 45^{\circ} \ \, \text{line is} \\ \ \, \text{lower} \\$

# Constructing Output Demand (Cont.)

Combine:



- $\bullet$  intersection with  $45^{\circ} \downarrow$
- ${f 2}$  output demand curve  $Y^d$  downward sloping

 $Y^d(r)$  shift to the right if

- **1** present value of taxes  $\downarrow \Rightarrow C^d \uparrow$
- 2 future income  $\uparrow \Rightarrow C^d \uparrow$
- **3** future TFP  $\uparrow \Rightarrow I^d \uparrow$
- **4** current capital  $\downarrow \Rightarrow I^d \uparrow$

Other changes (e.g., current TFP) are ambiguous in general!

#### Competitive Equilibrium

Figure 11.21 The Complete Real Intertemporal Model

